

Forward Glance

Strategy Report - Low Portfolio June 2024

1st November 2011 – 31st May 2024 - Gross return (since inception)



01/11/2011 - 31/05/2024 Data from FE fundinfo2024

Please note this chart shows the KMG portfolio before any tax, advisor, DFM, product and wrapper fees.

ARC is an index of some 70 investment management firms allowing you to benchmark us against our peers.

The information contained in this document is an average return for our strategies over various time periods. Because of personal variations including timing of rebalancing, contributions, withdrawals or other individual circumstances, your portfolio performance may be slightly different to the general strategy and performance. Past performance is no guarantee of tuture success.

FORWARD GLANCE 2

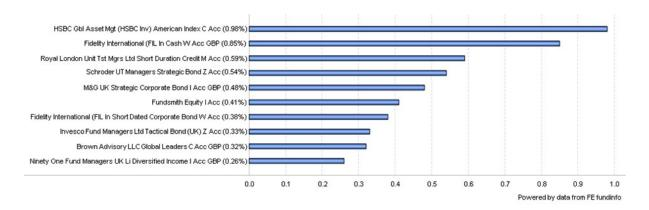
Portfolio analysis

Investment objective

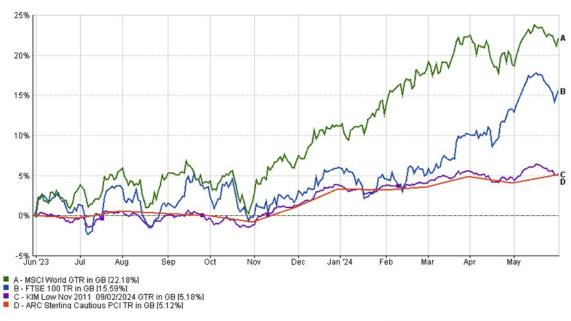
The low portfolio offers a diverse fund range with the aim of achieving capital growth over the longer-term. The portfolio has the ability to invest in a broad range of investments on a wide geographical basis. Equity exposure within this portfolio will be up to a maximum of 30%. It is aimed at investors with 5 or more years to invest and comfortable with equity investments in their portfolio of no more than 30%.

Portfolio details						
Inception date	1/11/2011	Number of holdings	24			
Estimate yield	3.39%	Benchmark	BoE Base Rate +1%			
Total expense ratio	0.47% (net—clean)	Volatility target range	2% - 7%			
Minimum investment time horizon	Five years	Cash held	16%			

Contribution to performance by fund — 1 year

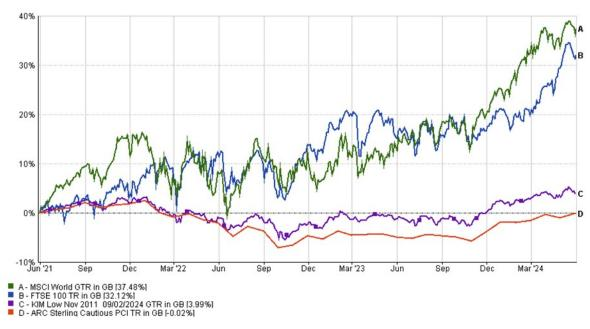


1st June 2023 – 31st May 2024 – Gross return (1 year)



FORWARD GLANCE

1st June 2021 – 31st May 2024 – Gross return (3 years)



31/05/2021 - 31/05/2024 Data from FE fundinfo2024

	1# Nov 2011 – 31# May 2024				Average
	Maximum fall in capital *	Performance	Volatility	Six-month performance	annual compound return
Index: FTSE 100	-31.62	147.11	14.85	13.24	7.45
Index: FTSE UK Conventional Gilts All Stocks	-33.83	8.77	7.84	1.52	0.67
Index: S&P 500	-24.26	591.41	14.99	15.69	16.59
Index: FTSE Eurofirst 300	-25.89	224.45	15.15	13.90	9.80
Index: MSCI World	-24.54	396.64	13.79	14.54	13.57
Index: AFI Balanced Index	-19.46	109.51	8.71	9.03	6.05
BM: BoE Base Rate	0.00	13.40	0.19	2.60	1.00
Portfolio: KMG Medium Nov 2011	-16.31	105.11	7.87	7.16	5.87
Index: ARC Balanced Asset PCI (Peer comparison)	-11.13	71.13	6.12	6.80	4.36
Portfolio: KMG Medium Low Nov 2011	-13.53	78.59	5.75	5.34	4.71
Index: ARC Cautious PCI (Peer comparison)	-9.38	42.02	3.97	3.97	2.82
Portfolio: KMG Low Nov 2011	-11.29	58.43	4.19	3.89	3.72

^{*} The percentage between the highest and lowest values